3mm Round LED Lamps

PART NO.: L-03A1E141C14-01-T-A



ATTENTION

OBSERVE PRECAUTIONS
FOR HANDLING
ELECTROSTATIC
DISCHARGE
SENSITIVE
DEVICES

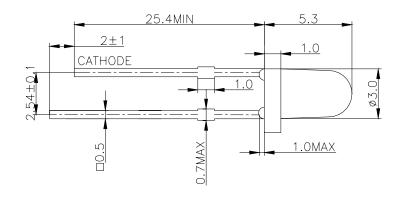
Features

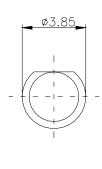
- •Low power consumption
- Excellent product quality and reliability
- •Lead-free device.

Applications

- Electronic signs and signals
- Bright ambient lighting conditions
- Backlight
- General purpose indicatiors

♦ Package Dimensions





Notes:

- 1. All dimensions are in millimeters.
- 2. Tolerance is ± 0.25 unless otherwise noted.
- 3. Lead spacing is measured where the leads emerge from the package.
- 4. Specifications are subject to change without notice.

◆ Device Selection Guide

Part No.	Cl	Lens color	
L-03A1E141C14-01	Material	Emitted color	Water Clear
	AlGaInP	Amber	Water Clear

Absolute Maximum Ratings at TA=25°C

Parameter	Symbol	Value	Unit	
Power Dissipation	PD	50	mW	
Forward Current	lF	30	mA	
Peak Forward Current*1	I FP	100	mA	
Reverse Voltage	VR	5	V	
Operating Temperature	Topr	-40°C To +85°C		
Storage Temperature	Tstg	-40°C To +85°C		
Soldering Temperature*2	Tsol	260°C For 5 Seconds		

Notes:

◆ Electrical / Optical Characteristics at T_A=25°C

Parameter	Symbol	Min.	Тур.	Max	Unit	Test Conditions
Forward Voltage	VF	1.8	2.0	2.6	V	IF=20mA
Reverse Current	lR	_	1	10	μA	VR=5V
Dominant Wavelength	λd	600	605	610	nm	IF=20mA
Peak Wavelength	λP	_	610	_	nm	IF=20mA
Spectral line Half-width	Δλ	_	15		nm	IF=20mA
Luminous Intensity	lv	400	600	1000	mcd	IF=20mA
Power Angle	2 <i>θ</i> 1/2	_	40	_	Deg.	IF=20mA

Remarks:

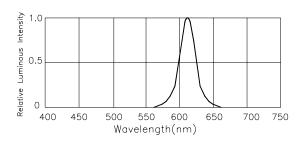
If special sorting is required (e.g. binning based on forward voltage, luminous intensity, or dominant wavelength), the typical accuracy of the sorting process is as follows:

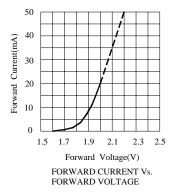
- 1.Dominant Wavelength:+/-1nm
- 2.Chromatic Coordinates:+/-0.01
- 3. Luminous Intensity: +/-15%
- 4. Forward Voltage: +/-0.1V
- 5. The design and working Current for Led is not less than 2mA.

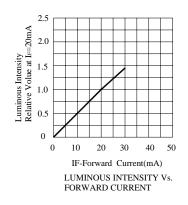
^{*1:} Pulse width≤0.1ms, Duty cycle≤1/10

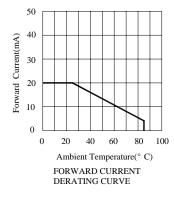
^{*2:1.6}mm below package base.

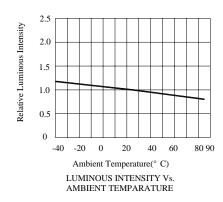
◆ Typical Electrical/Optical Characteristics Curves (Ta=25℃ Unless Otherwise Noted)

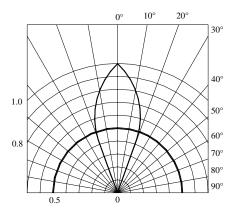












SPATIAL DISTRIBUTION

CAUTIONS:

1.Lead Forming & Assembly

- Any lead forming or bending must be done before soldering, at normal temperature.
- When forming leads, there must be a minimum of 3mm clearance between the base of the LED lens and the lead bend.
- Do not use the base of the lead frame as a fulcrum during lead forming.
- Avoid bending the leads at the same point more than once.
- During assembly onto PCB, the lead pitch of the LED must match the pitch of the mounting holes on the PCB during component placement.

2.Cleaning:

• Isopropyl alcohol or deionized water are recommended solvents for cleaning. When using other solvents, it should be confirmed beforehand whether the solvents will dissolve the resin or not.

3.Storage

- The storage ambient for the LEDs should not exceed 30°C temperature or 70% relative humidity.
- It is recommended that LEDs out of their original packaging are used within three months. For extended storage out of their original packaging, it is recommended that the LEDs be stored in a sealed container with appropriate desiccant or in desiccators with nitrogen ambient.

4.ESD (Electrostatic Discharge)

Static Electricity or power surge will damage the LED.

The following procedures may decrease the possibility of ESD damage.

- All production machinery and test instruments must be electrically grounded.
- Use a conductive wrist band or anti-electrostatic glove when handling these LEDs.
- Maintain a humidity level of 50% or higher in production areas.
- Use anti-static packaging for transport and storage.